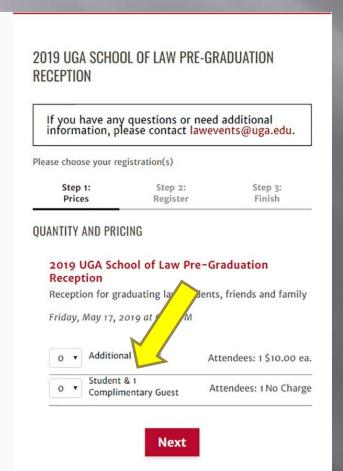
GEORGIA LAW COMMENCEMENT 2019

FRIDAY NIGHT COCKTAIL RECEPTION



PRE-GRADUATION RECEPTION (2) COMPLIMENTARY NON-TRANSFERRABLE



https://t.uga.edu/408
This is a small o not a zero

Additional tickets (no limit)

\$10.00 PER PERSON INCLUDING CHILDREN (5 AND UNDER ARE FREE)

2019 UGA SCHOOL OF LAW PRE-GRADUATION RECEPTION

Step 1: Prices			Step 2: Register	Step 3: Finish	
JANTITY A	ND PRIC	CING			
2010 I	ICA Sel	hool of Law P	re-Graduatio	n Reception	
	JUM SCI				
100		raduating law st	e en 🛦	and family	
Reception	on for gr		udents, frie	and family	
Reception No need	on for gr	raduating law st	oudents, frie	and family	
No need	on for gr	raduating law st ister for the 20 2019 at 6:00 PM	oudents, frie		No Charry
Reception No need	on for gr	raduating law st	oudents, frie	Attendees: 1	No Charg

https://t.uga.edu/409

This is a small o not a zero

Invite your family and friends

Make hotel reservations now

Make dinner reservations





Graduation regalia will be available for pick up in the Career Development Office as follows:

LAST NAME BEGINS WITH:	PICK UP DAY:
A - F	Thurs. 4/18/19
G-L	Fri. 4/19/19
M - R	Mon. 4/22/19
S - Z	Tues. 4/23/19
Make up day	Wed. 4/24/19

9:00 am - 5:00 pm daily

Please be sure you:

- Complete, sign and turn in the graduate survey form to expedite pick up.
- You will receive an emailed copy. Paper copies are available in Rm. 127 and outside Rm. 110.
- You can scan and e-mail to cdo@uga.edu, or drop off in Rm. 127.
- Bring your latest resume with you when you come to pick up.

Please plan for your pick up to take 10-15 minutes.

A friend can pick up for you, if:

- They have a note from you.
- You have turned in your completed and signed graduate survey, and your updated resume.

WHAT IS INCLUDED WITH REGALIA

Robes – purple stripes on sleeves Hood – red and black

Tam – Black (not a mortar board)

Tassle – purple with a medallion (yours to keep)

REGALIA CARE

- Take your robe out of the package before graduation so that the wrinkles fall out.
- Do not wait until the morning of graduation
- □ There will be assistance for the hoods before graduation. Please be on time so that these details can be accomplished.

■8:15 a.m.

REGALIA

- ECHECK IT!!
- Rips? Tears?
- Tam doesn't fit?

https://portal.law.uga.edu/graduationname-information

Please complete this by Friday, April 19

Program listing and pronunciation form

UGA email *
Preferred email *
Listing of Name in the Commencement Program Listed below is how I want my name to be listed in the commencement program that is distributed to the 3,000+ guests who attend the graduation ceremony:
First *
Middle/Maiden
Last *
Suffix
This information will not be retyped so please be sure to enter it correctly.
Name Pronunciation
My name may be difficult to pronounce, or is frequently mispronounced *
C Yes
C No
If YES, please indicate below the correct pronunciation of your name by using phonetic spelling. If NO, please leave the lines below blank.
Example First: Romeyne - ROW (like row a boat) mane (like a horse's mane) Middle/Maiden: Arey - AIR (like the air you breathe) ee (the long e sound) Last: Zapal - ZAY pull (it rhymes with staple)
First
Middle/Maiden
Last
Submit

Clear Bag Policy

Small Bags

Tell your family

Emails

The Ceremony



Your Family







Park in the Carlton Street Deck

Enter through the loading dock across the street

Follow graduate signage to the Club Room


Enter the coliseum at the loading dock across from the parking deck. No family in this area.

Report to the Club Room #1165. Do not go back to your family. You need to be here at 8:15 dressed in your regalia. Assistance will be available.

Please make restroom trips prior to the processional.

Staff volunteers will be present to direct you to the student section during the processional and will assist with directions during the recessional.

CLUB ROOM 1165 8:15



Commencement Photos

Group Photo



Line up Cards

- DON'T LOSE IT
- MUST HAVE IT FOR THE STAGE
- DON'T LEAVE IT IN YOUR CHAIR

If you have a colored card, you start a new row. The numbers on the chairs will match your card. That is your seat.

LINE UP CARD EXAMPLE

Lisa C. Mathis 1
Lee-sa Sea Mă-this

Processional tunnel

- Casey Graham will have a whistle to capture your attention when necessary. Please be aware, quiet down and heed instructions.
- Empty hands except for your line up card
- Water & programs will be at chairs
- Be appropriate (no selfie sticks please)
- This is not a time for family photo ops

- Leave personal items such as purses with family members if possible. Neither Stegeman Coliseum, the law school, nor its staff, faculty, or administration will be responsible for items left in the robing room. Thanks for your understanding.
 - Your number will be in the top right corner of your name card. You will line up by numbers. Your seat will have your name and number on it. Please be seated accordingly.

Family may enter at 8 a.m. if they wish. No adhesive is permitted on seats in the coliseum

Stage Photographer Photographer Faculty and student seating area Tunnel 2 Tunnel 3 Seats KK Seats OO processional recessional

No family


seating on

the floor

You will line up here in the hallway behind the Tunnel 2 entrance






















Just a few notes.....

Please completely exit the arena and the back door before you reunite with your family in order to reduce confusion. You may re-enter the arena through tunnel 2 if you like.

Retrieve any items left in the student robing area.

You may return to the arena for photos at the stage if you wish, but please reenter through tunnel 2 after the recessional. Other events will be happening that day, so please get photos as quickly as possible.

The regalia return station will be located on your way out at the loading dock where you entered. Unless you have made other arrangements with the bookstore prior to graduation, you should turn in your regalia after graduation before noon.



the coliseum